TI2007-001 Cobra™ Smart NATO Slave Cable

The Tesla[™] Cobra[™] Smart NATO Slave Cable is constructed from a rugged combination of advanced composite materials and corrosion-resistant alloys, and features Tesla[™] Cobra[™] NATO plugs. The result is a weatherproof NATO slave cable that will withstand the harshest battlefield conditions and other extreme environments. Incorporating state-of-the-art electronic control and monitoring circuitry, the Cobra[™] Smart NATO Slave Cable can provide safe and efficient power transfer of up to 3000 peak amps — no more damage or injury to equipment, plugs and personnel.



Power Anytime, Anywhere

Features:

- State-of-the-art electronic control
- Reliable switching up to 3000 peak amps
- Reverse polarity and overvoltage protection
- Clamped cable connections
- UV, fuel, fungus, water, and oil resistant
- Easy component replacement
- Manufactured by Tesla[™]
- Exceeds MIL-STD-810G
- Tested to withstand 50 G of force



Tesla[™] Industries, Inc. www.teslaind.com ♦ www.tesla1.com Email: tesla1@teslaind.com Headquarters: (302) 324-8910 101 Centerpoint Blvd. New Castle, DE 19720 Western Regional Office: (775) 622-8801 9475 Double R Blvd. Suite 2, Reno, NV 89521



Features and Benefits

State-of-the-Art Control

The Tesla[™] Cobra Smart NATO DC Plug Cable Assembly is equipped with intelligent circuitry to monitor voltage levels and prevent potentially dangerous conditions, such as reverse polarity and over voltages. A status LED located on Cobra NATO Plug end of the cable indicates under and overvoltages, reverse polarity, and good voltage conditions. Only under a "good" voltage condition (shown in Figure 1) can power be transferred.

Rugged, Durable, Reliable

Made from virtually indestructible composite materials, the plug housing won't crack, melt, blister, dry-rot or disintegrate. In addition, the control electronics are housed in a durable enclosure, surrounded by an impact and abrasion resistant bumper shown in Figure 2. Together these features insure that the Tesla[™] Cobra Smart NATO DC Plug Cable Assembly will still be in the field long after other cables have failed.

Internal Cable Connections

Unlike slave cables that are molded directly into the plug housing, easily accessible lugs allow for direct termination inside of the plug (See *Figure 4*). Additionally, compression grommets and bushings provide strain relief. This unique combination of protection eliminates potential shocks from exposed wiring due to cable stretching and splicing.

Weatherproof Construction

Through a series of strategically placed seals and bushings, the Tesla™ Cobra Smart NATO DC Plug Cable Assembly is hermetically sealed to lock out rain, snow, sand or any other form of damaging debris.

Replaceable Contacts

Manufactured from highly conductive alloys, the contacts are resistant to damage and corrosion. Once installed, contacts are hermetically sealed within the plug as shown in Figure 5. See Figure 3 for replacement parts.

Insertion/Extraction Tools

Contacts can be easily replaced "in-the-field" without discarding the entire plug using the Insertion/Extraction Tools. The tools and contact replacements can be ordered through Tesla™ Customer Service at (302) 324-8910.



Figure 1: Status LED showing "Power Good"



Figure 2: Impact and abrasion resistant bumper



Figure 3:

- A. Negative Insertion/Extraction Tool: TI2005-126 NSN: 5120-01-523-8761
- B. Negative Contact: TI2005-121 NSN: 5999-01-525-0582

C. Positive Post: TI2004-4444

Components - Exploded View


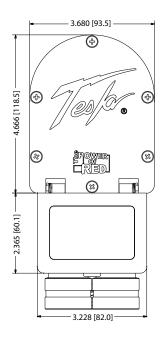
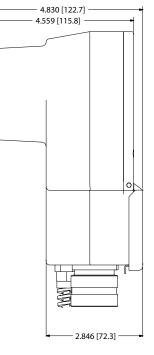
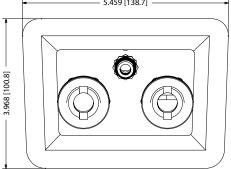


Figure 5: Hermetically sealed and easily replaceable contacts

Dimensions and Technical Specifications







* All dimensions are in inches [millimeters]

Technical Specifications:

Input Voltage Range12 - 32 VdcPeak Current3000 ARated Current1500 APower Consumption (Disengaged)170 mAPower Consumption (Engaged)500 mAInrush Current (@ 28 Vdc)3.8 A @ 130 mSAir Gap-leakage Path0.355" (9 mm)Protection ClassIP28COptional Overcurrent Protection Range Overcurrent Protection Delay1 - 2000 A 10 mS - 1.0 secondOvervoltage Max60 VStatus Indicator LEDRed = reverse polarity Blue = undervoltage (< 23.9 V) Violet = overvoltage (> 31.7 V) Green = power okay (24.0 V - 31.6 V)Operating Temperature-25° to 60° C (-32° to 140° F)Storage Temperature-40° to 85° C (-40° to 185° F)Weight (25 ft cable)36.2 lbs. (16.5 kg)Warranty2 years (3 years optional)		
Rated Current1500 APower Consumption (Disengaged)170 mAPower Consumption (Engaged)500 mAInrush Current (@ 28 Vdc)3.8 A @ 130 mSAir Gap-leakage Path0.355" (9 mm)Protection ClassIP28COptional Overcurrent Protection Range Overcurrent Protection Delay1 - 2000 A 10 mS - 1.0 secondOvervoltage Max60 VStatus Indicator LEDRed = reverse polarity Blue = undervoltage (< 23.9 V) Violet = overvoltage (> 31.7 V) Green = power okay (24.0 V - 31.6 V)Operating Temperature-25° to 60° C (-32° to 140° F) -40° to 85° C (-40° to 185° F)Weight (25 ft cable)36.2 lbs. (16.5 kg)	Input Voltage Range	12 - 32 Vdc
Power Consumption (Disengaged)170 mAPower Consumption (Engaged)500 mAInrush Current (@ 28 Vdc)3.8 A @ 130 mSAir Gap-leakage Path0.355" (9 mm)Protection ClassIP28COptional Overcurrent Protection Range Overcurrent Protection Delay1 - 2000 A 10 mS - 1.0 secondOvervoltage Max60 VStatus Indicator LEDRed = reverse polarity Blue = undervoltage (< 23.9 V) Violet = overvoltage (> 31.7 V) Green = power okay (24.0 V - 31.6 V)Operating Temperature-25° to 60° C (-32° to 140° F) -40° to 85° C (-40° to 185° F)Weight (25 ft cable)36.2 lbs. (16.5 kg)	Peak Current	3000 A
Power Consumption (Enorgaged)Life minitPower Consumption (Engaged)500 mAInrush Current (@ 28 Vdc)3.8 A @ 130 mSAir Gap-leakage Path0.355" (9 mm)Protection ClassIP28COptional Overcurrent Protection Range Overcurrent Protection Delay1 - 2000 A 10 mS - 1.0 secondOvervoltage Max60 VStatus Indicator LEDRed = reverse polarity Blue = undervoltage (< 23.9 V) Violet = overvoltage (> 31.7 V) Green = power okay (24.0 V - 31.6 V)Operating Temperature-25° to 60° C (-32° to 140° F) -40° to 85° C (-40° to 185° F)Weight (25 ft cable)36.2 lbs. (16.5 kg)	Rated Current	1500 A
Inrush Current (@ 28 Vdc)3.8 A @ 130 mSAir Gap-leakage Path0.355" (9 mm)Protection ClassIP28COptional Overcurrent Protection Range Overcurrent Protection Delay1 - 2000 A 10 mS - 1.0 secondOvervoltage Max60 VStatus Indicator LEDRed = reverse polarity Blue = undervoltage (< 23.9 V) Violet = overvoltage (> 31.7 V) Green = power okay (24.0 V - 31.6 V)Operating Temperature-25° to 60° C (-32° to 140° F) -40° to 85° C (-40° to 185° F)Weight (25 ft cable)36.2 lbs. (16.5 kg)	Power Consumption (Disengaged)	170 mA
Air Gap-leakage Path0.355" (9 mm)Protection ClassIP28COptional Overcurrent Protection Delay1 - 2000 A 10 mS - 1.0 secondOvervoltage Max60 VStatus Indicator LEDRed = reverse polarity Blue = undervoltage (< 23.9 V) Violet = overvoltage (> 31.7 V) Green = power okay (24.0 V - 31.6 V)Operating Temperature-25° to 60° C (-32° to 140° F)Storage Temperature-40° to 85° C (-40° to 185° F)Weight (25 ft cable)36.2 lbs. (16.5 kg)	Power Consumption (Engaged)	500 mA
Protection ClassIP28COptional Overcurrent Protection Range Overcurrent Protection Delay1 - 2000 A 10 mS - 1.0 secondOvervoltage Max60 VStatus Indicator LEDRed = reverse polarity Blue = undervoltage (< 23.9 V) Violet = overvoltage (> 31.7 V) Green = power okay (24.0 V - 31.6 V)Operating Temperature-25° to 60° C (-32° to 140° F)Storage Temperature-40° to 85° C (-40° to 185° F)Weight (25 ft cable)36.2 lbs. (16.5 kg)	Inrush Current (@ 28 Vdc)	3.8 A @ 130 mS
Optional Overcurrent Protection Range Overcurrent Protection Delay1 - 2000 A 10 mS - 1.0 secondOvervoltage Max60 VStatus Indicator LEDRed = reverse polarity Blue = undervoltage (< 23.9 V) Violet = overvoltage (> 31.7 V) Green = power okay (24.0 V - 31.6 V)Operating Temperature-25° to 60° C (-32° to 140° F)Storage Temperature-40° to 85° C (-40° to 185° F)Weight (25 ft cable)36.2 lbs. (16.5 kg)	Air Gap-leakage Path	0.355" (9 mm)
Overcurrent Protection Range Overcurrent Protection Delay1 - 2000 A 10 mS - 1.0 secondOvervoltage Max60 VStatus Indicator LEDRed = reverse polarity Blue = undervoltage (< 23.9 V) Violet = overvoltage (> 31.7 V) Green = power okay (24.0 V - 31.6 V)Operating Temperature-25° to 60° C (-32° to 140° F)Storage Temperature-40° to 85° C (-40° to 185° F)Weight (25 ft cable)36.2 lbs. (16.5 kg)	Protection Class	IP28C
Status Indicator LEDRed = reverse polarity Blue = undervoltage (< 23.9 V) Violet = overvoltage (> 31.7 V) Green = power okay (24.0 V - 31.6 V)Operating Temperature-25° to 60° C (-32° to 140° F)Storage Temperature-40° to 85° C (-40° to 185° F)Weight (25 ft cable)36.2 lbs. (16.5 kg)	Overcurrent Protection Range	
Blue = undervoltage (< 23.9 V)Violet = overvoltage (< 31.7 V)	Overvoltage Max	60 V
Storage Temperature-40° to 85° C (-40° to 185° F)Weight (25 ft cable)36.2 lbs. (16.5 kg)	Status Indicator LED	Blue = undervoltage (< 23.9 V) Violet = overvoltage (> 31.7 V)
Weight (25 ft cable) 36.2 lbs. (16.5 kg)	Operating Temperature	-25° to 60° C (-32° to 140° F)
	Storage Temperature	-40° to 85° C (-40° to 185° F)
Warranty2 years (3 years optional)	Weight (25 ft cable)	36.2 lbs. (16.5 kg)
	Warranty	2 years (3 years optional)



Field Tested

To prove its toughness and dependability, the Cobra NATO Plug was subjected to the harshest abuse. The photo above shows the NATO plug can withstand the weight of a 70 ton M1 Abrams tank. Even after this severe punishment, the plug was still fully functional.